

Available online at www.sciencedirect.com



BIORESOURCE TECHNOLOGY

Bioresource Technology 89 (2003) 1-16

Review Paper

Biodiesel production from waste cooking oil: 1. Process design and technological assessment

Y. Zhang ^a, M.A. Dubé ^a, D.D. McLean ^{a,*}, M. Kates ^b

^a Department of Chemical Engineering, University of Ottawa, Ottawa, Ont., Canada K1N 6N5 ^b Department of Biochemistry, University of Ottawa, Ottawa, Ont., Canada K1N 6N5

Received 18 March 2002; received in revised form 22 October 2002; accepted 21 January 2003

Abstract

Four different continuous process flowsheets for biodiesel production from virgin vegetable oil or waste cooking oil under alkaline or acidic conditions on a commercial scale were developed. Detailed operating conditions and equipment designs for each process were obtained. A technological assessment of these four processes was carried out to evaluate their technical benefits and limitations. Analysis showed that the alkali-catalyzed process using virgin vegetable oil as the raw material required the fewest and smallest process equipment units but at a higher raw material cost than the other processes. The use of waste cooking oil to produce biodiesel reduced the raw material cost. The acid-catalyzed process using waste cooking oil proved to be technically feasible with less complexity than the alkali-catalyzed process using waste cooking oil, thereby making it a competitive alternative to commercial biodiesel production by the alkali-catalyzed process.

© 2003 Elsevier Science Ltd. All rights reserved.

Keywords: Biodiesel; Waste cooking oil; Transesterification of triacylglycerols; Process design

1. Introduction

The American Society for Testing and Materials (ASTM) defines biodiesel fuel as monoalkyl esters of long chain fatty acids derived from a renewable lipid feedstock, such as vegetable oil or animal fat. "Bio" represents its renewable and biological source in contrast to traditional petroleum-based diesel fuel; "diesel" refers to its use in diesel engines. As an alternative fuel, biodiesel can be used in neat form or mixed with petroleum-based diesel.

Biodiesel, as an alternative fuel, has many merits. It is derived from a renewable, domestic resource, thereby relieving reliance on petroleum fuel imports. It is biode-



the impact of biodiesel combustion on the greenhouse effect (Körbitz, 1999; Agarwal and Das, 2001). Biodiesel has a relatively high flash point (150 °C), which makes it less volatile and safer to transport or handle than petroleum diesel (Krawczyk, 1996). It provides lubricating properties that can reduce engine wear and extend engine life (Von Wedel, 1999). In brief, these merits of biodiesel make it a good alternative to petroleumbased fuel and have led to its use in many countries, especially in environmentally sensitive areas.

The most common way to produce biodiesel is by transesterification, which refers to a catalyzed chemical reaction involving vegetable oil and an alcohol to yield fatty acid alkyl esters (i.e., biodiesel) and glycerol (Fig.

CLASES PARTICULARES, TUTORÍAS TÉCNICAS ONLINE LLAMA O ENVÍA WHATSAPP: 689 45 44 70 ---ONLINE PRIVATE LESSONS FOR SCIENCE STUDENTS CALL OR WHATSAPP:689 45 44 70

0960-8524/03/\$ - see front matter © 2003 Elsevier Science Ltd. All rights reserved. www.cattagenagescomessonsable de la información contenida en el presente documento en virtud al Artículo 17.1 de la Ley de Servicios de la Sociedad de la Información y de Comercio Electrónico, de 11 de julio de 2002. Si la información contenida en el documento es ilícita o lesiona bienes o derechos de un tercero háganoslo saber y será retirada.

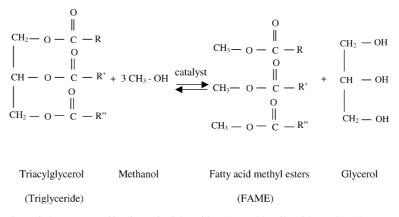


Fig. 1. A schematic representation of the transesterification of triglycerides (vegetable oil) with methanol to produce fatty acid methyl esters (biodiesel).

study. In general, a large excess of methanol is used to shift the equilibrium far to the right (Fig. 1).

Transesterification reactions can be alkali-catalyzed, acid-catalyzed or enzyme-catalyzed. The first two types have received the greatest attention and are the focus of this article. As for the enzyme-catalyzed system, it requires a much longer reaction time than the other two systems (Nelson et al., 1996; Watanabe et al., 2001). To date it has only been carried out on the laboratory scale and therefore will not be further discussed herein.

At present, the high cost of biodiesel is the major obstacle to its commercialization. Biodiesel usually costs over US\$0.5/l, compared to US\$0.35/l for petroleumbased diesel (Prokop, 2002; Lott, 2002). It is reported that the high cost of biodiesel is mainly due to the cost of virgin vegetable oil (Krawczyk, 1996; Connemann and Fischer, 1998). For example, in the United States, soybean oil was sold on average for \$0.36/l in June 2002 (Chemical Market Reporter, 2002). Therefore, it is not surprising that biodiesel produced from pure soybean oil costs much more than petroleum-based diesel. Exploring ways to reduce the high cost of biodiesel is of much interest in recent biodiesel research, especially for those methods concentrating on minimizing the raw material cost. The use of waste cooking oil instead of virgin oil to produce biodiesel is an effective way to reduce the raw material cost because it is estimated to be about half the price of virgin oil (Supple et al., 1999). In addition, using waste cooking oil could also help to solve the problem of material refining to product separation and purification. Evaluating the technological and economic feasibility of a biodiesel plant involves all operating units, not only one reactor. Therefore, there is a need to design a complete continuous process and assess its performance from the viewpoint of an entire plant. In this article, we aim to carry out process simulation on alkali- and acidcatalyzed transesterifications and develop continuous process flowsheets to produce biodiesel from virgin vegetable oil or waste cooking oil. A technical assessment of each process is also presented. This is an attempt to explore potential alternatives to current biodiesel production methods, thus contributing to biodiesel commercialization. In a subsequent article (Zhang et al., submitted for publication), an assessment of the relative economic feasibility of each process is undertaken.

2. Background

2.1. Alkali-catalyzed system

Many studies of alkali-catalyzed transesterification on the laboratory scale have been carried out. A reaction temperature near the boiling point of the alcohol (e.g., 60 °C for methanol) and a 6:1 molar ratio of alcohol to soybean oil were recommended (Freedman et al., 1984; Noureddini and Zhu, 1997). The kinetics of



CLASES PARTICULARES, TUTORÍAS TÉCNICAS ONLINE LLAMA O ENVÍA WHATSAPP: 689 45 44 70 ---ONLINE PRIVATE LESSONS FOR SCIENCE STUDENTS CALL OR WHATSAPP:689 45 44 70

et al. (1996). In terms of the purity and yield of the biodiesel product, they concluded that the use of hot water washing at 50 °C was the best way to obtain a high purity (99%) and yield (86%) of the biodiesel product.

Apart from the bench-scale research, the alkali-catalyzed process for biodiesel production has been applied industrially. A commercial continuous alkali-catalyzed transesterification process to produce methyl esters on the industrial scale under high pressure (90 bar) and at high temperature (240 °C) was demonstrated by Kreutzer (1984). However, high energy consumption, a significant increase in equipment cost and process safety issues related to, for example, high pressure and high temperature, could make this process prohibitive. Krawczyk (1996) presented a flow diagram for producing biodiesel via transesterification on the industrial scale. The process mainly consisted of a transesterification reactor, a methanol/glycerol distillation column and a methyl ester distillation column. Aside from the flowsheet, no detailed description of the process was provided. A continuous deglycerolization process to produce biodiesel from refined rapeseed oil by alkalicatalyzed transesterification at ambient pressure and 65-70 °C was introduced by Connemann and Fischer (1998). They noted successful commercial applications of this process in Europe. In this process, a distillation column was also used to separate methanol from biodiesel and glycerol. The methanol was recycled to the transesterification reactor and multi-stage water washing was employed to purify the biodiesel product. The above industrial manufacturing information on biodiesel production formed the principle basis for the design of the alkali-catalyzed processes in this study.

One limitation to the alkali-catalyzed process is its sensitivity to the purity of reactants; the alkali-catalyzed system is very sensitive to both water and free fatty acids. The presence of water may cause ester saponification under alkaline conditions (Liu, 1994; Basu and Norris, 1996). Also, free fatty acids can react with an alkali catalyst to produce soaps and water. Saponification not only consumes the alkali catalyst, but also the resulting soaps can cause the formation of emulsions. Emulsion formation creates difficulties in downstream recovery and purification of the biodiesel. Thus, dehydrated vegetable oil with less than 0.5 wt.% free fatty reaction with methanol in the presence of sulfuric acid catalyst. Glycerine was employed as a liquid entraining agent to purify the refined oil. After such a treatment, the oil phase, having a low level of free fatty acids (less than 0.5 wt.%), was subjected to the alkali-catalyzed transesterification. Such a pretreatment step was applied to the alkali-catalyzed process using waste cooking oil in the present study.

2.2. Acid-catalyzed system

Despite its insensitivity to free fatty acids in the feedstock, acid-catalyzed transesterification has been largely ignored mainly because of its relatively slower reaction rate. Freedman et al. (1984) investigated the transesterification of soybean oil with methanol using 1 wt.% concentrated sulfuric acid (based on oil). They found that at 65 °C and a molar ratio of 30:1 methanol to oil, it took 69 h to obtain more than 90% oil conversion to methyl esters. Canakci and Gerpen (1999) studied the effects of the molar ratio of alcohol to soybean oil, the reaction temperature, the amount of catalyst, and the reaction time on the ester conversion by acid-catalyzed transesterification. Each effect was studied independently of the other effects. They found that increased ester conversions could be obtained at increased molar ratios of alcohol to oil, increased reaction temperatures, increased concentrations of sulfuric acid, and longer reaction times. However, possible interaction of these variables was not investigated and optimal conditions for the acid-catalyzed reaction were not recommended. The kinetics of the acid-catalyzed transesterification with butanol were also investigated by Freedman et al. (1986). They stated that the forward and reverse reactions followed pseudo-first-order and second-order kinetics, respectively. This conclusion of pseudo-first-order forward reaction is consistent with preliminary results in our laboratory (Ripmeester, 1998; McBride, 1999). Since soybean oil and butanol rather than canola oil and methanol were used in their work, the kinetic information given by Freedman et al. (1986) was not used as the basis of the present study.

In our laboratory, Ripmeester (1998) and McBride (1999) conducted pilot-scale transesterification reactions of waste cooking oil with an excess of methanol in the presence of sulfuric acid catalyst at 70 °C. A minimum



CLASES PARTICULARES, TUTORÍAS TÉCNICAS ONLINE LLAMA O ENVÍA WHATSAPP: 689 45 44 70

ONLINE PRIVATE LESSONS FOR SCIENCE STUDENTS CALL OR WHATSAPP:689 45 44 70

first-order model was proposed and a rate constant was calculated. These preliminary results were used for reactor-sizing in the acid-catalyzed processes of this study. Further kinetic investigations are currently underway.

Instead of water washing, Nye et al. (1983) suggested using hexane as an extraction solvent to purify the methyl esters from other substances. This purification method was used in one of the designs of the acidcatalyzed process in this study.

Studies of the acid-catalyzed system have been very limited in number. No commercial biodiesel plants to date have been reported to use the acid-catalyzed process. Despite its relatively slow reaction rate, the acidcatalyzed process offers benefits with respect to its independence from free fatty acid content and the consequent absence of a pretreatment step. These advantages favour the use of the acid-catalyzed process when using waste cooking oil as the raw material.

3. Process simulation

To assess the commercial feasibilities of the proposed processes, complete process simulations were first carried out. Despite some expected differences between process simulation results and actual process operation, most current simulation software can provide reliable information on process operation because of their comprehensive thermodynamic packages, vast component libraries and advanced calculation techniques. The process simulation software, HYSYS.Plant NetVers 2.1.3 developed by Hyprotech Ltd., was used in this research.

The procedures for process simulation mainly involve defining chemical components, selecting a thermodynamic model, determining plant capacity, choosing proper operating units and setting up input conditions (flowrate, temperature, pressure, and other conditions). Information on most components, such as methanol, glycerol, sulfuric acid, sodium hydroxide and water, is available in the HYSYSTM component library. Regarding the vegetable oil feedstock, canola oil was considered as the raw material in either virgin or waste form because it is the major vegetable oil used in Canada. Because oleic acid is the major fatty acid in canola oil (Lawson, 1995), triolein ($C_{57}H_{104}O_6$) was chosen to represent canola oil in the HYSYSTM simulation. Accordingly, methyl oleate (NRTL) and universal quasi-chemical (UNIQUAC) thermodynamic/activity models were recommended to predict the activity coefficients of the components in a liquid phase (Hyprotech Ltd., 2000). Detailed descriptions of these models were provided by Gess et al. (1991). Some unavailable interaction parameter coefficients, such as those for methanol/methyl-oleate, glycerol/methyl-oleate and sulfuric acid with any other component, were estimated using the UNIQAC liquid–liquid equilibrium module in HYSYS[™].

The determination of plant capacity was based on the reported availability of waste cooking oil in the United States. Wiltsee (1998) analyzed data on urban waste grease resources in 30 randomly selected metropolitan areas in the United States. He concluded that on average, 9 pounds/person of yellow grease were produced annually in the United States. Assuming this statistic is applicable to Canada, approximately 120,000 tonnes/yr of yellow grease are produced in Canada, 45,000 tonnes/ yr in Ontario, and 4000 tonnes/yr in the Ottawa Region. The same estimation method was also applied by (S & T^{2} Consulting Co. (2001). Thus, in order to provide a facility to handle regional waste oils, a plant capable of producing 8000 tonnes/yr biodiesel was simulated in the current work. This was also the same capacity as the existing continuous biodiesel plant described by Connemann and Fischer (1998).

The main processing units include reactors, distillation columns, extraction columns, heat exchangers, pumps and separators. Because detailed information on the kinetics was not available, a simple conversion reactor model with 97% and 95% oil conversion to FAME was used to describe the acidic and alkaline transesterification reactions, respectively. It was assumed that the reactor was a continuous, stirred tank reactor and the fill factor of the reactor (the ratio of reaction to reactor volumes) was set at 0.5. As has been observed in our laboratory, the theoretical reaction intermediates, diacylglycerols and monoacylglycerols, exist only in the early stages of the reaction, because of high methanol to oil ratios. Thus it was not appropriate to consider these intermediates in this work.

Multi-stage distillation was used for methanol recovery as well as purification of both the FAME and glycerine products. Although the boiling point of methanol (65 °C at 1 atm) is much lower than that of



CLASES PARTICULARES, TUTORÍAS TÉCNICAS ONLINE LLAMA O ENVÍA WHATSAPP: 689 45 44 70

ONLINE PRIVATE LESSONS FOR SCIENCE STUDENTS CALL OR WHATSAPP:689 45 44 70

glycerine. In our simulations, we assumed a tray efficiency of 60–70%. Because FAME and glycerol are susceptible to thermal decomposition above 250 and 150 °C, respectively (Newman, 1968; Goodrum, 2002), vacuum operation for the FAME and glycerine purification was necessary to keep the temperature at suitably low levels. Liquid–liquid extraction was used to separate FAME from glycerol, methanol and catalyst (i.e., water washing column T-301). Detailed sizing calculations of the process equipment were presented by Zhang (2002).

After the input information and operating unit models were set up, the process steady-state simulation was executed by HYSYS[™]. Mass and energy balances for each unit, as well as operating conditions, were obtained. Pressure drops from heat exchangers and pipelines were not considered in this work.

4. Process design

Four different continuous processes were designed and simulated. Two of them were alkali-catalyzed processes, one using virgin oil (process I) and the other using waste cooking oil (process II). The remaining two (III and IV) were acid-catalyzed processes using waste cooking oil as the raw material. Process flowsheets along with the properties of main streams are presented in Figs. 2–5.

The materials of construction required for the main processing units in each of the four processes are summarized in Table 1. Freedman et al. (1986) pointed out that alkali-catalyzed transesterification was less corrosive to process equipment than the acid-catalyzed process. Davis et al. (2000) stated that, when the concentration of sodium hydroxide is less than 50 wt.%, from ambient temperature to 95 °C carbon steel could be used. Peterson (1993) studied a batch process to produce biodiesel from rapeseed oil using 0.2 wt.% potassium hydroxide, in which stainless steel was used for the transesterification reactor. Taking a conservative approach, stainless steel was used for the transesterification reactor in the designs for the alkali-catalyzed processes in this study. The material of construction of other equipment in the alkali-catalyzed processes was carbon steel. For the acid-catalyzed system, Norden (1973) recommended that stainless steel (type 316) The use of two different thermodynamic/activity models (NRTL and UNIQUAC) led to some differences in the simulation results. In the following discussion, results from both NRTL and UNIQUAC are provided when there exists a big difference between them. Otherwise, the results shown are based only on the NRTL model. Unless specified, all percentages are expressed as mass percentages and the sizes of all process equipment are described as diameter \times height.

4.1. Alkali-catalyzed process using virgin vegetable oil (process I)

4.1.1. Transesterification

A continuous alkali-catalyzed process flowsheet using virgin oil was developed (Fig. 2). The reaction was carried out with a 6:1 molar ratio of methanol to oil, 1% sodium hydroxide (based on oil), 60 °C and 400 kPa. Fresh methanol (stream 101 at 117 kg/h), recycled methanol (stream 1201 at 111 kg/h) and anhydrous sodium hydroxide (stream 103 at 10 kg/h) were mixed prior to being pumped into reactor R-101 by pump P-101. Virgin vegetable oil (stream 105) was heated in exchanger E-101 before entering R-101. In R-101, 95% of oil was assumed to be converted to FAME, producing glycerol as a by-product. Stream 106 from the reactor was introduced to methanol distillation T-201.

4.1.2. Methanol recovery

In T-201, five theoretical stages and a reflux ratio of 2 were used to obtain a good separation between methanol and other components. Stream 201 was a pure methanol distillate, containing 94% of the total methanol in stream 106. Vacuum distillation was used to keep the bottom temperature under 150 °C. Pure methanol (stream 1201) was mixed with fresh make-up methanol (stream 101B) and then charged back into reactor R-101. Bottom stream 202 was sent to washing column T-301 after being cooled in exchanger E-201 to 60 °C.

4.1.3. Water washing

The purpose of this step was to separate the FAME from the glycerol, methanol and catalyst. Although separation using a gravity settler was proposed by Krawczyk (1996), a complete separation could not be



CLASES PARTICULARES, TUTORÍAS TÉCNICAS ONLINE LLAMA O ENVÍA WHATSAPP: 689 45 44 70

ONLINE PRIVATE LESSONS FOR SCIENCE STUDENTS CALL OR WHATSAPP:689 45 44 70

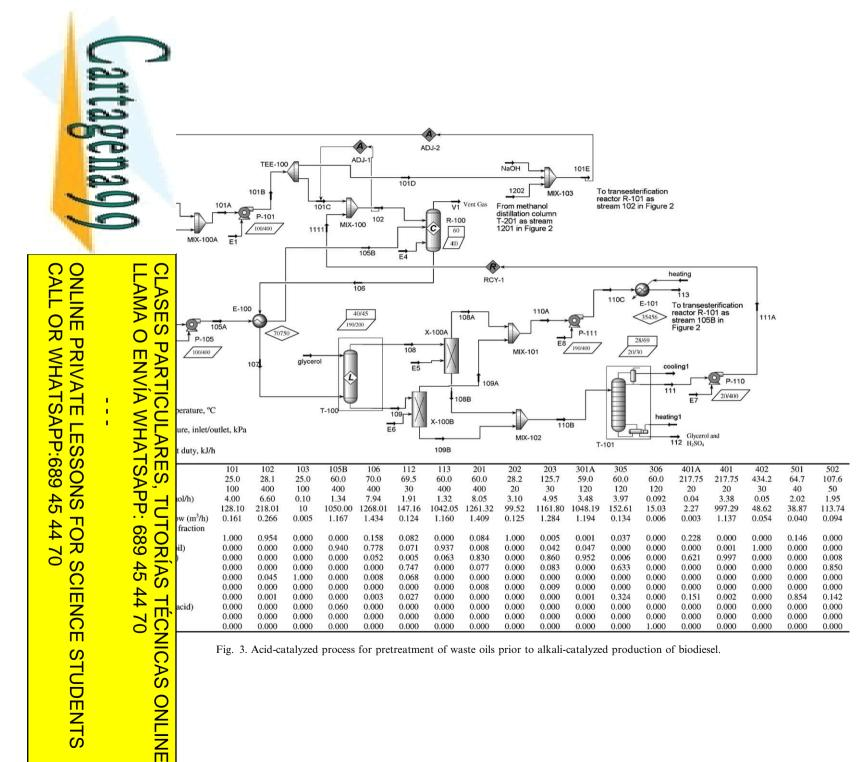
CLASES PARTICULARES, TUTORIAS TI LLAMA O ENVÍA WHATSAPP: 689 45 44 ONLINE PRIVATE LESSONS FOR SCIEN CALL OR WHATSAPP:689 45 44 70	RCY1 AD.1 401 402 401 402 402 402 402 402 402 402 402
S, TUTORIAS TÉCNICAS ONLINE APP: 689 45 44 70 ONS FOR SCIENCE STUDENTS 99 45 44 70	$ \begin{array}{c ccccccccccccccccccccccccccccccccccc$

6

Y. Zhang et al. | Bioresource Technology 89 (2003) 1-16

www.cartagena99.com no se hace responsable de la información contenida en el presente documento en virtud al Artículo 17.1 de la Ley de Servicios de la Sociedad de la Información y de Comercio Electrónico, de 11 de julio de 2002. Si la información contenida en el documento es ilícita o lesiona bienes o derechos de un tercero háganoslo saber y será retirada.

£.



 \mathbf{X}

Zhang et al. | Bioresource Technology 89 (2003) 1-16

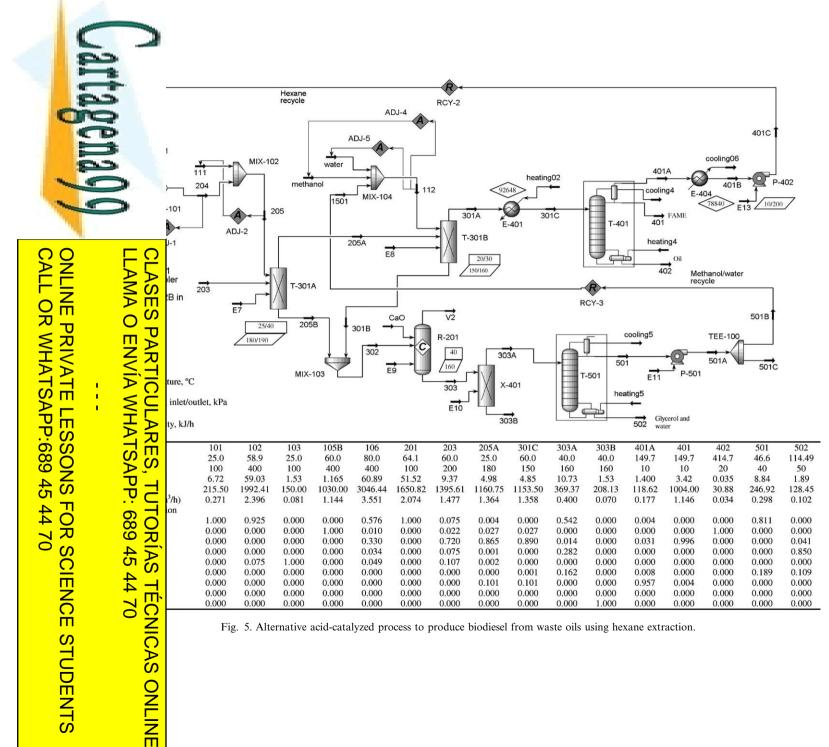
retirada

7

CLASES PARTICULARES, TU LAMA O ENVÍA WHATSAPP ONLINE PRIVATE LESSONS CALL OR WHATSAPP:689 45	101A P E1 105A 105A 103 n/400 ature, °C e, inlet/outlet uty, kJ/h				R-101A/ 80 400 cooling 201 heating1 202	3		201A		$\sqrt{2}$ Vent Gas R-201 60 200 203 E8	WATEF			120		402 cooling4	thanol and
) n ³ /h) tion	101 25.0 100 6.75 216.28 0.272 1.000 0.000 0.000 0.000 0.000 0.000 0.000	$\begin{array}{c} 102\\ 73.5\\ 400\\ 59.03\\ 1992.41\\ 2.396\\ 0.925\\ 0.000\\ 0.000\\ 0.000\\ 0.000\\ 0.000\\ 0.000\\ 0.000\\ \end{array}$	103 25.0 100 1.53 150.00 0.000 0.000 0.000 0.000 0.000 0.000 Fig.	105B 60.0 400 1.16 1030.00 1.144 0.000 0.000 0.000 0.000 0.000 0.000 0.000 4. Acid	106 80.0 400 59.06 2990.37 3.478 0.567 0.010 0.336 0.037 0.050 0.000 0.000 0.000	201 81.4 190 49.75 1593.99 2.003 1.000 0.000 0.000 0.000 0.000 0.000 0.000 0.000	202 108.8 200 9.31 1396.38 1.475 0.073 0.022 0.719 0.078 0.107 0.000 0.000 0.000 0.000	203B 60.0 130 1.53 208.03 0.070 0.000 0.000 0.000 0.000 0.000 0.000 1.000	301 56.4 110 3.46 1035.24 1.180 0.000 0.000 0.000 0.000 0.000 0.000 0.000 0.000	302 60.0 120 10.86 328.86 0.332 0.308 0.000 0.333 0.000 0.335 0.000 0.356 0.000 0.356 0.000	401A 264.3 40 0.04 4.31 0.005 0.074 0.000 0.852 0.000 0.000 0.074 0.000 0.000 0.074 0.000 0.000	401 264.3 40 3.386 1000.12 1.140 0.000 0.000 0.000 0.000 0.000 0.000	$\begin{array}{c} 402\\ 462.6\\ 50\\ 0.035\\ 30.81\\ 0.034\\ 0.000\\ 0.999\\ 0.001\\ 0.000\\ 0.000\\ 0.000\\ 0.000\\ 0.000\\ 0.000\\ \end{array}$	501 52.6 40 8.63 199.91 0.226 0.506 0.000 0.000 0.000 0.000 0.493 0.000 0.000	$\begin{array}{c} 502\\ 107.3\\ 50\\ 2.22\\ 128.95\\ 0.106\\ 0.000\\ 0.000\\ 0.006\\ 0.850\\ 0.000\\ 0.143\\ 0.000\\ 0.000\\ 0.000\\ \end{array}$	

www.cartagena99.com no se hace responsable de la información contenida en el presente documento en virtud al Artículo 17.1 de la Ley de Servicios de la Sociedad de la Información y de Comercio Electrónico, de 11 de julio de 2002. Si la información contenida en el documento es ilícita o lesiona bienes o derechos de un tercero háganoslo saber y será retirada.

Y. Zhang et al. | Bioresource Technology 89 (2003) 1-16



www.cartagena99.com no se hace responsable de la información contenida en el presente documento en virtud al Artículo 17.1 de la Ley de Servicios de la Sociedad de la Información y de Comercio Electrónico, de 11 de julio de 2002. Si la información contenida en el documento es ilícita o lesiona bienes o derechos de un tercero háganoslo saber y será

retirada

 \mathbf{X}

Zhang et al. | Bioresource Technology 89 (2003) 1-16

Table 1	
Materials of construction for main processing units	

Main process equ	iipment	Process I	Process II	Process III	Process IV
Pretreatment unit	R-100 esterification reactor T-100 glycerine washing T-101 methanol recovery I	N/A	Stainless steel (type 316) Stainless steel (type 316) Stainless steel (alloy 20)	N/A	N/A
Transesterifica- tion unit	R-101 transesterification re- actor	Stainless steel ^a	Stainless steel ^a	Stainless steel (type 316)	Stainless steel (type 316)
Separation unit	T-201 methanol recovery II	Carbon steel	Carbon steel	Stainless steel (alloy 20) ^b	Stainless steel (alloy 20) ^b
	R-201 catalyst removal	Carbon steel	Carbon steel	Stainless steel (alloy 20) ^b	Stainless steel (alloy 20)
	T-301 water washing (or hexane extraction)	Carbon steel	Carbon steel	Carbon steel	Stainless steel (alloy 20 or type 316)
	T-401 FAME purification	Carbon steel	Carbon steel	Carbon steel	Carbon steel
	T-501 glycerine purification	Carbon steel	Carbon steel	Carbon steel	Carbon steel

^a Carbon steel may be used.

^bA nickel alloy (e.g., C-22 or G-30) as the material of construction may be used at a high temperature.

The results using the UNIQUAC model were somewhat different from the above using the NRTL model. The main components of stream 301A (1184 kg/h) were FAME (85%) and water (10%). Therefore, the load of T-401 was increased because of the presence of more water in the feed stream 301A. Bottom stream 303 (173 kg/h) contained 60% glycerol, 32% water and 6% sodium hydroxide. However, regardless of which model was used, the simulation results indicated that adding the proper amount of water could lead to almost complete separation between the FAME and glycerol phase.

4.1.4. FAME purification

In order to obtain a final biodiesel product adhering to ASTM specifications (greater than 99.6% pure), FAME distillation T-401 with four theoretical stages and a reflux ratio of 2 were used. Stream 301A from T-301 was forwarded to T-401. T-401 was operated under vacuum to keep temperatures low enough to prevent degradation of the FAME. A partial condenser was used to provide easy separation of the FAME from water and methanol in the column overhead. Water and methanol were removed as vent gases (stream 401A). FAME product (99.65% purity) was obtained in stream 401 as a liquid distillate (194 °C and 10 kPa). Unconverted oil remained at the bottom of T-401. Since only a small amount of unconverted oil (52 kg/h) was left, it



CLASES PARTICULARES, TUTORÍAS TÉCNICAS ONLINE LLAMA O ENVÍA WHATSAPP: 689 45 44 70

ONLINE PRIVATE LESSONS FOR SCIENCE STUDENTS CALL OR WHATSAPP:689 45 44 70

www.cartagena99.com no se hace responsable de la información contenida en el presente documento en virtud al Artículo 17.1 de la Ley de Servicios de la Sociedad de la Información y de Comercio Electrónico, de 11 de julio de 2002. Si la información contenida en el documento es ilícita o lesiona bienes o derechos de un tercero háganoslo saber y será retirada.

product was obtained using either thermodynamic/ activity model.

4.1.5. Alkali removal

Stream 303 (128 kg/h) was fed to neutralization reactor R-201 to remove sodium hydroxide by adding phosphoric acid (100% purity). The resulting Na_3PO_4 was removed in gravity separator X-302. When potassium hydroxide is used as an alkali catalyst, the resulting potassium phosphate may be used as a valuable byproduct (e.g., fertilizer).

4.1.6. Glycerine purification

After removing the sodium hydroxide, stream 305 contained 85% glycerol. If a glycerine by-product with a higher grade (e.g., 92%) was preferred, this stream would pass to T-501 for further removal of water and methanol by distillation. When the UNIQUAC model was used, stream 305 contained 62% glycerol and was fed to T-501 to obtain 85% or 92% glycerine. Glycerine purification T-501 was designed with four theoretical stages and a reflux ratio of 2. Water and methanol were removed in distillate stream 501. At the bottom, 92% glycerine was obtained as a high quality by-product.

4.1.7. Waste treatment The compositions of streams 401A, 402 and 501 are

4.2. Alkali-catalyzed process using waste cooking oil (process II)

To lower the cost of biodiesel, a continuous alkalicatalyzed process from waste cooking oil was developed. In comparison to process I, a pretreatment unit, including esterification of the free fatty acids, glycerine washing and methanol recovery, was added. The pretreatment unit is shown in Fig. 3 while the remainder of the process is identical to that shown in Fig. 2. The characteristics of the main streams in process II are shown in Fig. 3.

4.2.1. Esterification

The esterification reaction was carried out at 70 °C, 400 kPa and a 6:1 molar ratio of methanol to crude oil (Lepper and Friesenhagen, 1986). The fresh methanol stream 101 (128 kg/h), the recycled methanol stream 1111 (188 kg/h) and the H_2SO_4 stream 103 (10 kg/h) were mixed before being pumped into esterification reactor R-100 by pump P-101. The waste cooking oil stream 105A (1050 kg/h), containing 6% free fatty acids, was heated in exchanger E-100 to 60 °C before entering R-100. In R-100, all the free fatty acids were converted to methyl esters. After being cooled to 46 °C, stream 106 was forwarded to glycerine washing column T-100 to remove the sulfuric acid and water.

4.2.2. Glycerine washing

The resulting water and acid catalyst (H_2SO_4) from R-100 must be removed completely before proceeding to the alkali-catalyzed transesterification. By adding 110 kg/h of glycerine at 25 °C and 200 kPa, all of the resulting water was removed from oil stream 110A after three theoretical stages of washing. Stream 110A from T-100 was sent to downstream transesterification unit R-101. On the other hand, stream 110B (336 kg/h) contained 60% unreacted methanol, 33% glycerol, 3% sulfuric acid, 3% oil, 1% water and traces of esters. Recovering most of the methanol in this stream for reuse in R-100 was a logical step, which was realized in methanol recovery column T-101.

4.2.3. Methanol recovery

In T-101, five theoretical stages and a reflux ratio of 5 were used. At 28 $^\circ$ C and 20 kPa, 94% of the total



CLASES PARTICULARES, TUTORÍAS TÉCNICAS ONLINE LLAMA O ENVÍA WHATSAPP: 689 45 44 70

ONLINE PRIVATE LESSONS FOR SCIENCE STUDENTS CALL OR WHATSAPP:689 45 44 70

Once the refined oil without free fatty acids is obtained, the downstream units are identical to those in process I using virgin vegetable oil. Compared to process I, despite the decrease in raw material cost by using waste oil, the addition of a pretreatment unit to reduce the content of free fatty acids in the feedstock oil in process II would be expected to more than offset these savings.

4.3. Acid-catalyzed process using waste cooking oil (process III)

An acid-catalyzed system is insensitive to any free fatty acids in the oil. Consequently, process III, an acidcatalyzed continuous process from waste cooking oil (Fig. 4) appears to be a promising alternative to the alkali process. The description of process III concentrates on the differences from the previous processes I and II.

4.3.1. Transesterification

On the basis of discussions in Section 2.2, the reaction conditions were set to a 50:1 molar ratio of methanol to oil, a 1.3:1 molar ratio of sulfuric acid to waste oil, a reaction temperature of 80 °C and a pressure of 400 kPa.

Fresh methanol (stream 101 at 216 kg/h), recycled methanol (stream 1201 at 1594 kg/h) and sulfuric acid (stream 103 at 150 kg/h) were mixed first and fed to transesterification reactor R-101 by pump P-101. Waste cooking oil (stream 105 at 1030 kg/h) entered R-101 after being heated to 60 °C in exchanger E-101. In R-101, 97% of the oil was assumed to be converted to FAME after 4 h. Two identical reactors operated in series were used, indicated as R-101A/B in Fig. 4.

4.3.2. Methanol recovery

Because of the large excess of methanol in stream 106, methanol recovery was the first step following the reaction in order to reduce the load in the downstream units. In methanol distillation column T-201, five theoretical stages, a reflux ratio of 2 and vacuum distillation were employed. As in process I, a 94% methanol recovery rate was achieved in stream 201 and recycled to R-101. Bottom stream 202 was forwarded to acid removal unit R-201.

simulations CaSO₄ rather than CaSO₄·2H₂O was considered as a solid waste. A gravity separator, X-201, was employed to remove the CaSO₄. The resulting stream 203C (1247 kg/h) consisting of 79% FAME, 9% glycerol, 8% methanol, 2% unconverted oil and 2% water proceeded to water washing column T-301.

In terms of equipment sizing and operating conditions, the remaining water washing column (T-301) and purification units (i.e., FAME purification column T-401 and glycerol purification column T-501) were similar to those used for process I.

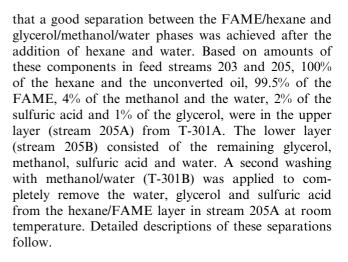
4.3.4. Other considerations

There are some other methods to increase oil conversion to the esters. Based on our recent experimental results, a 99% oil conversion to FAME was observed after 4 h when a 245:1 molar ratio of methanol to oil and 80 °C were used. A qualified biodiesel product was achieved, as well as the reduction of unconverted oil waste. However, such a huge excess of methanol in the system resulted in a very large increase in the sizes of the reactor, methanol distillation column and other separation units. Accordingly, its impact on economic feasibility of a biodiesel plant was expected to be significant.

4.4. Acid-catalyzed process using hexane extraction (process IV)

To avoid the formation of emulsions due to water washing, the use of hexane or petroleum ether as a solvent following the procedures of Nye et al. (1983) and McBride (1999), to separate the FAME from other components was proposed in process IV (Fig. 5). The operating conditions for the units from reactor R-101 to methanol distillation T-201 were the same as those in process III. The following discussion pertains to the units downstream of methanol distillation column T-201.

After T-201, the reaction mixture contained methanol, FAME, glycerol, sulfuric acid, unconverted oil. When hexane was added and a liquid–liquid extraction was used in simulating hexane extraction of FAME, the results showed incomplete recovery of FAME in hexane. This was due partly to the lack of information in the HYSYS on interaction parameters in such a complex



4.4.1. Hexane extraction

Based on the methanol volume in stream 203, an equal volume of hexane (0.13 m³/h) and 0.01 m³/h water (vol. ratio of water to methanol was 1:10) were added to T-301A at 25 °C and 200 kPa. After hexane extraction in T-301A, stream 205A was forwarded to a second washing unit (T-301B) at 25 °C and 150 kPa. The main components of bottom stream 205B were methanol (27%), glycerol (28%), sulfuric acid (40%) and FAME (1.4%). In T-301B, 0.14 m³/h methanol–water (80:20 v/v) was added. After T-301B, neither glycerol nor sulfuric acid remained in the FAME and hexane stream 301A. It was then passed to the downstream FAME distillation column T-401 to remove the hexane. Stream 205B from T-301A was combined with stream 301B from T-301B. At a total flowrate of 492 kg/h, they entered R-201 for sulfuric acid removal by adding calcium oxide, as in process III.

4.4.2. FAME purification

Because most of the methanol remained in the glycerol stream after the hexane extraction and second methanol/water washing, T-401 was principally used for distilling the hexane from the FAME. At five theoretical stages and a reflux ratio of 3, vent gases (stream 401A) were discharged from the top of T-401 and recycled to T-301A to reduce the need for fresh solvent (stream 110). Distillate stream 401 was the FAME product (99.65%) and stream 402 from the bottom of T-401 contained any unconverted oil



CLASES PARTICULARES, TUTORÍAS TÉCNICAS ONLINE LLAMA O ENVÍA WHATSAPP: 689 45 44 70

ONLINE PRIVATE LESSONS FOR SCIENCE STUDENTS CALL OR WHATSAPP:689 45 44 70

Y. Zhang et al. /	Bioresource	Technology	89	(2003)	1–16
-------------------	-------------	------------	----	--------	------

Table 2	
Description of operating conditions of main equipment (NRTL)	

Main process equip	ment		Process I	Process II	Process III	Process IV	
Pretreatment unit	R-100	Temp., °C Pressure, kPa Size $(D \times H)$, m	N/A	$70 \\ 400 \\ 0.8 \times 2.4$	N/A	N/A	
	T-100	Temp., °C Pressure, kPa Size $(D \times H)$, m		42/45 190/200 1 × 10			
	T-101	Temp., °C Pressure, kPa Size $(D \times H)$, m		28/69 20/30 1 × 12			
Transesterification	R-101	Temp., °C Pressure, kPa Size $(D \times H)$, m	60 400 1.8 × 5.4	$60 \\ 400 \\ 1.8 \times 5.4$	80 400 2.1 × 6.3a	$80 \\ 400 \\ 2.1 \times 6.3^{a}$	
Separation unit	T-201	Temp., °C Pressure, kPa Condenser duty, MJ Reboiler duty, MJ Normal vapor flowrate, kg/h Size $(D \times H)$,	28/122 20/30 0.4 0.5 330 0.6 × 10	28/126 20/30 0.3 0.5 300 0.6 × 10	81/116 190/200 5.1 5.3 4780 1 × 10	81/116190/2005.15.347801 × 10	
	T-301	Total flowrate, kg/h Size $(D \times H)$, m	0.0×10 1190 0.8×10	$\frac{0.0 \times 10}{1206}$ 0.8×10	1×10 1364 1×10	T-301A T-301B T-301A T-301B	$1530 \\ 1176 \\ 1 \times 10 \\ 0.8 \times 1$
	T-401	Temp., °C Pressure, kPa Condenser duty, MJ Reboiler duty, MJ Normal vapor flowrate, kg/h Size ($D \times H$), m	194/415 10/20 1.3 1.7 3100 1.2 × 12	190/415 10/20 1.3 1.6 3000 1.2 × 12	$264/46340/501.01.630001 \times 12$	150/415 10/20 2.0 2.3 4000 1.5 × 16	
	T-501	Temp., °C Pressure, kPa Condenser duty, MJ Reboiler duty, MJ Normal vapor flowrate, kg/h Size $(D \times H)$, m	N/A	64/108 40/50 0.2 0.3 150 0.5 × 10	52/107 40/50 1.0 1.0 600 0.6 × 10	$\begin{array}{c} 46/114 \\ 40/50 \\ 1.0 \\ 1.0 \\ 740 \\ 0.8 \times 10 \end{array}$	

^a Two reactors with the same sizes.

Table 3

Number of main processing units required for each process: total # (# requiring stainless steel)

Equipment	Process I	Process II	Process III	Process IV
Reactors	2 (2)	3 (3)	3 (3)	3 (3)
Columns	4 (0)	6 (2)	4 (1)	5 (3)
Exchangers	8 (0)	11 (1)	8 (3)	10 (3)
Pumps	6 (0)	8 (1)	5 (1)	6 (1)
Gravity separator(s)	1 (0)	1 (0)	1 (0)	1 (0)



CLASES PARTICULARES, TUTORÍAS TÉCNICAS ONLINE LLAMA O ENVÍA WHATSAPP: 689 45 44 70

ONLINE PRIVATE LESSONS FOR SCIENCE STUDENTS CALL OR WHATSAPP:689 45 44 70

The pretreatment unit in process II included esterification reactor R-100, glycerine washing column T-100 $(1 \times 10 \text{ m})$ and methanol distillation column T-101 $(1 \times 12 \text{ m})$. Although R-100 was a small reactor compared to transesterification reactor R-101 in all of the processes, the sizes of columns T-100 and T-101 in process II were similar to other columns in all processes (Table 2). In addition, the use of pure glycerine as a washing solvent in T-100 would also offset a credit for selling the glycerine by-product from the transesterification unit. Moreover, the presence of sulfuric acid as a catalyst required the use of stainless steel materials in R-100, T-100, T-101 and their auxiliary equipment. There was an extra amount of waste in stream 112 (147 kg/h) from T-101 bottom in process II whereas it was absent from the other processes. Altogether, in process II these factors result in an increase in process complexity, with concomitant increases in equipment and operating costs.

4.5.2. Transesterification

The larger amount of methanol used in the acid-catalyzed processes III and IV led to increased reaction volumes. For example, the flowrate of effluent from R-101 (stream 106) in process I was 1228 kg/h but was 2990 kg/h in process III where total reactor capacities were 13.7 and 43.6 m³, respectively.

4.5.3. Methanol distillation T-201

For methanol distillation column T-201, its operating loads (i.e., vapor flowrate) and energy requirements in processes III and IV were much higher than those in processes I and II (Table 2). The main reason was because a 50:1 molar ratio of methanol to oil was used in acid-catalyzed processes III and IV whereas only a 6:1 molar ratio was employed in alkali-catalyzed processes I and II. This resulted in larger column sizes and higher heat duties (Table 2). In addition, there was only 9 wt.% methanol in the feed stream of T-201 in processes I and II. Compared to the same stream containing 57 wt.% methanol in processes III and IV, it was more difficult to distill most of the methanol (e.g., 94% methanol recovery rate) in alkali-catalyzed processes I and II. Therefore, high vacuum distillation (20/30 kPa) was required in processes I and II. This showed that more methanol could be recovered with more rigid requirements in the operating conditions. If only 40% of the total methanol



steel in processes I and II (Table 1). This was because the concentration of sulfuric acid in the bottom of T-201 in processes III and IV was far higher than that of sodium hydroxide in processes I and II. Thus, the cost of material of construction of this column in processes III and IV would be higher than that in processes I and II.

4.5.4. Washing column T-301

As presented in Table 2, despite the different data resulting from the thermodynamic/activity model used, the operating load of T-301 in each process was similar, based on the same model (e.g., NRTL). Thus, similar column sizes were estimated for all four processes. Nevertheless, two washing columns were required in process IV rather than one column in the other processes. Because of the presence of sulfuric acid in T-301A/B in process IV, stainless steel was still used as the material of construction whereas carbon steel was sufficient in processes I, II and III (Table 1).

4.5.5. FAME purification column T-401

The sizes of FAME purification column T-401 were identical in processes I, II and III (Table 2). Most of the methanol was removed in T-201 in process III, which resulted in loads in the downstream units similar to those in processes I and II. In process IV, the addition of hexane/water (110 kg/h) in T-301A led to an increased load as well as higher energy needs in T-401. Thus, the size of this column was larger in process IV than in the other processes. In all processes, vacuum distillation was necessary to lower the column temperature.

4.5.6. Glycerine purification column T-501

In glycerine purification column T-501, the flowrate of the feed stream to T-501 was 120–160 kg/h in processes I and II. However, the flowrate of the feed stream was 328 kg/h in process III because of the presence of the large excess of methanol. Although 94% of the total methanol was recovered in T-201, the unrecovered 6% still played a major role in determining the amount of feed to T-501. For T-501 in process IV, its load and size were even larger than those in process III because of the addition of methanol/water (115 kg/h) as a washing solvent in T-301B. Vacuum distillation (40/50 kPa) was required in each process to obtain a high quality glycerine by-product. Although T-501 was unnecessary in

CLASES PARTICULARES, TUTORÍAS TÉCNICAS ONLINE LLAMA O ENVÍA WHATSAPP: 689 45 44 70

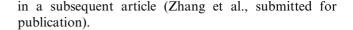
ONLINE PRIVATE LESSONS FOR SCIENCE STUDENTS CALL OR WHATSAPP:689 45 44 70

were related to the pretreatment unit. In acid-catalyzed processes III and IV, fewer units were required compared to process II but the number of those made from stainless steel was increased, especially in process IV. This represents a potential increase in the cost of construction material.

5. Conclusion

For a biodiesel production rate of 8000 tonnes/yr, four flowsheets for continuous alkali- and acid-catalyzed processes (I-IV) using virgin vegetable oil or waste cooking oil as the raw material were designed and simulated. From the technical assessment, all of these processes proved to be feasible for producing a high quality biodiesel product and a top-grade glycerine by-product under reasonable operating conditions. However, each process had its limitations. The alkali-catalyzed process using virgin oil (process I) was the simplest with the least amount of process equipment but had a higher raw material cost than other processes. Despite the reduced raw material cost in using waste cooking oil (process II), it was the most complex process with the greatest number of equipment pieces because of the addition of a pretreatment unit for free fatty acids removal. The acidcatalyzed process III using waste cooking oil had less equipment pieces than process II, but the large methanol requirement resulted in more and larger transesterification reactors, as well as a larger methanol distillation column. Methanol distillation was carried out immediately following transesterification to reduce the load in downstream units in process III but more pieces of equipment made from stainless steel material were necessary than in processes I and II. Acid-catalyzed process IV had the same merits and limitations as process III. However, the addition of hexane and methanol/water solvents increased the number of process equipment pieces and sizes of some separation units in process IV. In brief, for process simplicity, the alkali-catalyzed process using virgin vegetable oil (process I) is recommended. However, if raw material cost is of concern, the acid-catalyzed process using waste cooking oil (process III) is a relatively simple process and proved to be a competitive alternative to processes I and II.

In general, the feasibility of a plant includes both



Acknowledgements

The authors acknowledge the support of Natural Sciences and Engineering Research Council of Canada and the help provided by Dr. A.Y. Tremblay with the HYSYS[™] simulations and by Dr. B.C.-Y. Lu with the thermodynamic models.

References

- Agarwal, A.K., Das, L.M., 2001. Biodiesel development and characterization for use as a fuel in compression ignition engines. J. Eng. Gas Turbines Power 123, 440–447.
- Basu, H.N., Norris, M.E., 1996. Process for production of esters for use as a diesel fuel substitute using a non-alkaline catalyst. US Patent 5525126.
- Boocock, D.G.B., Konar, S.K., Mao, V., Lee, C., Buligan, S., 1998. Fast formation of high-purity methyl esters from vegetable oils. J. Am. Oil Soc. Chem. 75 (9), 1167–1172.
- Canakci, M., Gerpen, J.V., 1999. Biodiesel production via acid catalysis. Trans.: Am. Soc. Agric. Eng. 42 (5), 1203–1210.
- Chemical Market Reporter, 2002. 261(24), 30-31.
- Connemann, J., Fischer, J., 1998. Biodiesel in Europe 1998: Biodiesel processing technologies. Paper presented at the International Liquid Biofuels Congress, Brazil, 15 pp.
- Darnoko, D., Cheryan, M., 2000. Kinetics of palm oil transesterification in a batch reactor. J. Am. Oil Soc. Chem. 77 (12), 1263– 1267.
- Davis, J.R. et al., 2000. Corrosion: Understanding the Basics. ASM International, Materials Park, OH (Chapters 2–5).
- Freedman, B., Pryde, E.H., Mounts, T.L., 1984. Variables affecting the yields of fatty esters from transesterified vegetable oils. J. Am. Oil Soc. Chem. 61, 1638–1643.
- Freedman, B., Butterfield, R.O., Pryde, E.H., 1986. Transesterification kinetics of soybean oil. J. Am. Oil Soc. Chem. 63, 1375– 1380.
- Gess, M.A., Danner, R.P., Nagvekar, M., 1991. Thermodynamic Analysis of Vapor–Liquid Equilibria: Recommended Models and a Standard Data Base. Design Institute for Physical Property Data and American Institute of Chemical Engineers, University Park, PA (Chapter 3).
- Goodrum, J.W., 2002. Volatility and boiling points of biodiesel from vegetable oils and tallow. Biomass Bioenergy 22, 205– 211.

Hyprotech Ltd., 2000. HYSYS.PLANT 2.2 documentation.

Jeromin, L., Peukert, E., Wollmann, G., 1987. Process for the pre-esterification of free fatty acids in fats and oils. US Patent



CLASES PARTICULARES, TUTORÍAS TÉCNICAS ONLINE LLAMA O ENVÍA WHATSAPP: 689 45 44 70 ----ONLINE PRIVATE LESSONS FOR SCIENCE STUDENTS CALL OR WHATSAPP:689 45 44 70

- Lepper, H., Friesenhagen, L., 1986. Process for the production of fatty acid esters of short-chain aliphatic alcohols from fats and/or oils containing free fatty acids. US Patent 4608202.
- Liu, K.S., 1994. Preparation of fatty acid methyl esters for gaschromatographic analysis of lipids in biological materials. J. Am. Oil Soc. Chem. 71 (11), 1179–1187.
- Lott, M., 2002. QSS Group Inc., 4500 Forbes Boulevard, Suite 200, Lanham, MD 20706.
- McBride, N., 1999. Modeling the production of biodiesel from waste frying oil. B.A.Sc. thesis, Department of Chemical Engineering, University of Ottawa.
- Nelson, L.A., Foglia, T.A., Marmer, W.N., 1996. Lipase-catalyzed production of biodiesel. J. Am. Oil Soc. Chem. 73 (8), 1191– 1195.
- Newman, A.A., 1968. Glycerol. CRC Press, Cleveland (Chapter 6).
- Norden, R.B., 1973. Materials of construction. In: Carberry, J.J., Peters, M.S., Schowalter, W.R., Wei, J. (Eds.), Chemical Engineers' Handbook, fifth ed. McGraw-Hill Book Company. (Section 23).
- Noureddini, H., Zhu, D., 1997. Kinetics of transesterification of soybean oil. J. Am. Oil Soc. Chem. 74, 1457–1463.
- Nye, M.J., Williamson, T.W., Deshpande, S., Schrader, J.H., Snively, W.H., 1983. Conversion of used frying oil to diesel fuel by transesterification: preliminary test. J. Am. Oil Soc. Chem. 60 (8), 1598–1601.
- Peterson, C.L., 1993. Commercial process feasibility analysis and bench scale process system design. University of Idaho, Departments of Agricultural Engineering and Chemical Engineering, US Department of Energy Agreement No. DE-B179-93BPO9233. NTIS, Springfield, VA, 15 pp.

- Prokop, T., 2002. Imperial Western Products, 14970 Chandler St., Coachella, CA 91720.
- Ripmeester, W.E., 1998. Modeling the production of biodiesel oil from waste cooking oil. B.A.Sc. thesis, Department of Chemical Engineering, University of Ottawa.
- (S & T)² Consulting Company, 2001. Economic opportunities in renewable bio-resource utilization. Unpublished report for industry Canada, 65 pp.
- Supple, B., Howard-Hildige, R., Gonzalez-Gomez, E., Leahy, J.J., 1999. The effect of steam treating waste cooking oil on the yield of methyl ester. J. Am. Oil Soc. Chem. 79 (2), 175–178.
- Von Wedel, R., 1999. Technical handbook for marine biodiesel in recreational boats. Prepared for National Renewable Energy Laboratory, US Department of Energy, Subcontract No. ACG-7-16688-01 under Prime Contract No. DE-AC36-83CH10093, 32 pp.
- Watanabe, Y., Shimada, Y., Sugihara, A., Tominaga, Y., 2001. Enzymatic conversion of waste edible oil to biodiesel fuel in a fixedbed bioreactor. J. Am. Oil Soc. Chem. 78 (2), 703–707.
- Wiltsee, G., 1998. Waste grease resource in 30 US metropolitan areas. In: The Proceedings of Bioenergy 98 Conference, Wisconsin, 1998. pp. 956–963.
- Zhang, Y., 2002. Design and economic assessment of biodiesel production from waste cooking oil. M.A.Sc. thesis, Department of Chemical Engineering, University of Ottawa.
- Zhang, Y., Dubé, M.A., McLean, D.D., Kates, M., submitted for publication. Biodiesel production from waste cooking oil: 2. Economic assessment and sensitivity analysis. Bioresour. Technol.



CLASES PARTICULARES, TUTORÍAS TÉCNICAS ONLINE LLAMA O ENVÍA WHATSAPP: 689 45 44 70

ONLINE PRIVATE LESSONS FOR SCIENCE STUDENTS CALL OR WHATSAPP:689 45 44 70